Statistical Methodology Novartis Basel, Switzerland



Causal reasoning and strategies for defining estimands

Heinz Schmidli

IQWiG im Dialog: Estimands – Nützlich für die Nutzenbewertung? Köln, 15. Juni 2018

U NOVARTIS

Disclaimer

The views and opinions expressed in this presentation and on the slides are solely those of the presenter and not necessarily those of Novartis. Novartis does not guarantee the accuracy or reliability of the information provided herein.



Outline

- ICH E9(R1) Intercurrent events & the five strategies
- Causal estimands
- Principal Stratum estimand: case studies
- Discussion and Conclusions

Acknowledgements

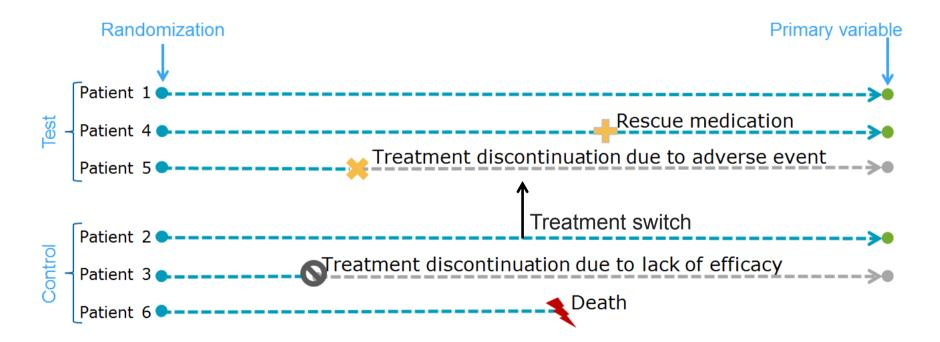
o Mouna Akacha, Frank Bretz, Björn Bornkamp, Baldur Magnusson

O Dan Scharfstein



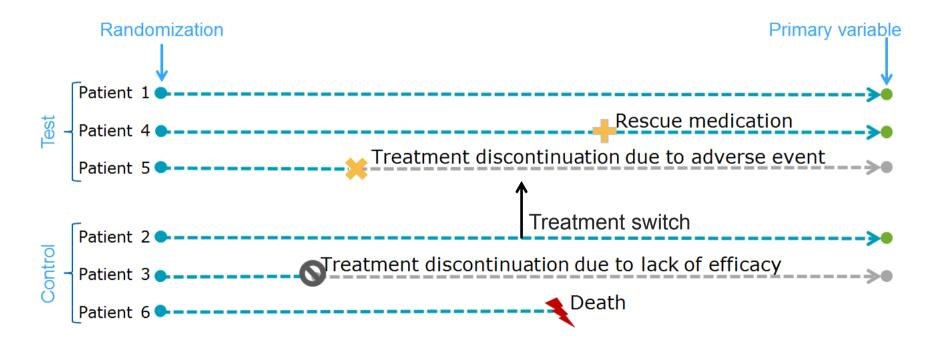
ICH E9(R1) Addendum Intercurrent events

In clinical trials, one may foresee different types of events after randomization ('intercurrent events')



ICH E9(R1) Addendum Intercurrent events

How to define 'treatment effect' in population of interest for primary variable in presence of intercurrent events?



ICH E9(R1) Addendum Strategies

Five *strategies* for handling each intercurrent event discussed in ICH E9 Addendum.

- *Treatment policy*: Occurrence of intercurrent event ignored;
- *Composite*: Intercurrent event is component of variable;
- *Hypothetical*: Scenario is envisaged in which the intercurrent event would not happen;
- *Principal stratum*: Target population is subpopulation for which intercurrent event would not occur;
- While on treatment: Response to treatment prior to the occurrence of the intercurrent event is of interest.



ICH E9(R1) Addendum **Strategies vs Estimand**

Estimand may consider different strategies for each type of intercurrent event

Example

Intercurrent event Treatment discontinuation due to AE Treatment discontinuation due to lack-of-efficacy Death

Strategy Treatment policy Hypothetical Composite



8

ICH E9(R1) Addendum Strategies vs Estimand - Type 2 diabetes mellitus

EMA (2018) Guideline on clinical investigation of medicinal products in the treatment or prevention of diabetes mellitus (draft)

Intercurrent event

Treatment discontinuation

Use of rescue medication

Change of background medication

'... under the assumption that rescue medication, or use of other medications that will influence HbA1c values, was not introduced (hypothetical scenario) ...'

Strategy

Treatment policy

Hypothetical

Hypothetical



ICH E9(R1) Addendum Strategies vs Estimand - Alzheimer's disease

EMA (2018) Guideline on the clinical investigation of medicines for the treatment of Alzheimer's disease

- 8. Confirmatory Trials in Alzheimer's disease
- 8.1. Intercurrent events in Alzheimer's disease
- 8.1.1. Target of estimation in AD dementia
- 8.1.2. Target of estimation in the prodromal AD/MCI due to AD or Preclinical AD setting
- Intercurrent events: discontinue treatment, initiation of new medication, modification of concomitant symptomatic treatment, vascular/cardiac/metabolic events, death, ...
- **Strategies**: treatment policy, composite, hypothetical, principal stratum



Causal Estimands US NAS report

US NAS (2010) The Prevention and Treatment of Missing Data in Clinical Trials

US NAS report - Recommendation 1

'The trial protocol should explicitly define

- a) the objective(s) of the trial;
- b) the associated primary outcome or outcomes;
- c) how, when, and on whom the outcome or outcomes will be measured;
- d) the measures of intervention effects, that is, the **causal estimands** of primary interest.

These measures should be meaningful for all study participants, and estimable with minimal assumptions.'

Term "causal" not used in ICH E9(R1) Addendum, but framework/language aligned with causal reasoning



Causal Estimands Causal inference

Causal inference well established science

- Neyman (1923) Agricultural experiments
- Extended by Rubin (1974) to non-randomized studies
- Important contributions by Robins, Pearl, ...

Causal questions expressed using framework of potential outcomes



Causal Estimands

Potential outcomes – a thought experiment

Double-blind randomized controlled clinical trial

Seconds before patient Adam is randomized to experimental or control treatment He will either receive these pills or these pills





Potential outcomes Lives 2 years Lives 1 year Difference between potential outcomes is causal effect



Causal Estimands Potential outcomes

- RCT Experimental (E) vs Control (C) treatment
 - Population: patients with cancer
 - Variable: time-to-death Y [years], from time of randomization
 - Intercurrent events ignored (...as a starting point...)

Potential outcome framework*

- # Patient Y(E) Y(C)1 Adam 2 1
- 2 Bruce 5 7
- 3 ...

Y(E): how long the patient would live if randomized to E

Y(C): how long the patient would live if randomized to C

*Neyman (1923), Rubin (1974)



Causal Estimands Population causal estimand

Potential outcome framework

Patient Y(E) Y(C) Y(E)-Y(C)
1 Adam 2 1 +1 Individual causal effect
2 Bruce 5 7 -2
3 ...
Y(E), Y(C): how long the patient would live if randomized to E or C

Population causal estimand, e.g.

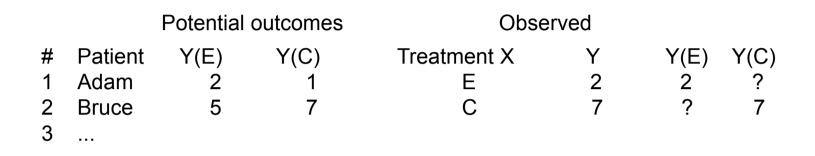
average(Y(E) - Y(C)) = average(Y(E)) - average(Y(C))

Many alternatives, e.g.

- average(log{Y(E)}) average(log{Y(C)}) Accelerated Life Time
- median(Y(E)) / median(Y(C))

U NOVARTIS

Causal Estimands Statistical inference



Estimation – key role of randomisation

- Y(E), Y(C) independent of treatment X for randomized controlled trials
- average(Y | X=E) average(Y | X=C) unbiased estimate of average(Y(E)) – average(Y(C))

Frequentist and Bayesian approaches available for statistical inference



Causal Estimands Strategies

ICH E9 Addendum strategies for intercurrent events

- Treatment policy (ITT): Occurrence of intercurrent event ignored;
- *Composite*: Intercurrent event is component of variable;
- Hypothetical: Scenario is envisaged in which the intercurrent event would not occur;
- *Principal stratum*: Target population is subpopulation for which intercurrent event would not occur;
- While on treatment. Response to treatment prior to the occurrence of the intercurrent event is of interest.

Causal language - illustration in RCT setting:

- Experimental (E) vs Control (C) treatment
- Just one intercurrent event

Scharfstein (2017)



Causal Estimands Strategies

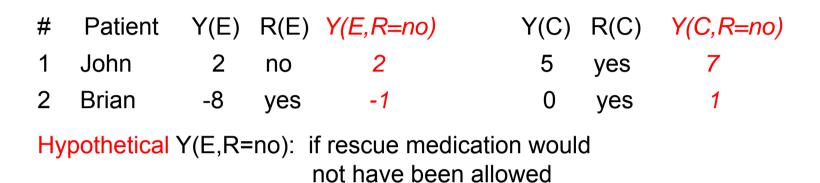
- Population: Patients with diabetes
- Variable: Y=Change in HbA1c from baseline to 24 weeks [mmol/mol]
- Intercurrent event: R=intake of rescue medication
- # Patient Y(E) R(E) Y(C) R(C)
- 1 John 2 no 5 yes
- 2 Brian -8 yes 0 yes

- Strategies
 - a) Treatment-policy/ITT: Y(E) vs Y(C)

e.g. average(Y(E)) – average(Y(C))



Causal Estimands Strategies



- Strategies
 - a) Treatment-policy/ITT: Y(E) vs Y(C)
 - b) Hypothetical: Y(E,R=no) vs Y(C,R=no)

e.g. average(Y(E,R=no)) – average(Y(C,R=no))

U NOVARTIS

Principal Stratum Estimand Subgroups

- Treatment effect in specific subgroups guide decisions: product labeling, reimbursement, clinical practice
- Yusuf et al (1991) JAMA
 - "Proper subgroups": characterized by baseline data
 - "Improper subgroups": characterized by post-randomization data
- Naive analysis for "improper subgroups" misleading (post-randomization data are affected by treatment)
- Frangakis and Rubin (2002) Biometrics
 - Potential outcomes for post-randomization data
 - Subgroup defined based on potential outcomes
 - "Proper subgroup" as potential outcomes can be handled as baseline covariates



- Phase 3 study, experimental vs control
 - Patients with previous myocardial infarction and increased inflammation,
 i.e. high-sensitivity C-reactive protein (hs-CRP) ≥ 2mg/l
 - Primary endpoint: nonfatal MI or stroke, CV death
 - Biomarker: inflammation (hs-CRP)
- Scientific/regulatory questions
 - Treatment effect on primary endpoint \checkmark
 - Treatment effect on primary endpoint, in *subgroup* of patients which would be biomarker responders at 3 months if assigned to experimental treatment
 ?

Ridker et al. (2017) NEJM, Ridker et al. (2018) Lancet



Formal language

- Treatment X (E vs C)
- Primary clinical endpoint Y (binary)
- Biomarker response Z (0 or 1)

Potential outcomes

Observed outcomes

# Patient	Y(E)	Z(E)	Y(C)	Х	Y	Z(E)
1 Adam	1	1	1	E	1	1
2 Bruce	0	0	1	С	1	?
3 Conny	0	0	0	Е	0	0
4 Dan	0	1	0	Е	0	1
5 Eve	0	1	1	С	1	?

Subgroup of patients which would be biomarker responders if assigned to E



Treatment X (E vs C) Primary clinical endpoint Y (binary) Biomarker response Z (0 or 1)

- Scientific/regulatory questions on treatment effect on
 - Primary endpoint: P(Y(E)) P(Y(C))
 - Primary endpoint, in subgroup of patients which would be biomarker responders at 3 months if assigned to experimental treatment:

P(Y(E) | Z(E)=1) - P(Y(C) | Z(E)=1)



- Phase 3 study, experimental vs control
 - Primary endpoint (binary)
 - Clinical event (binary)
- Occurrence of clinical event may impact value of primary endpoint
- Scientific/regulatory questions
 - Treatment effect on primary endpoint \checkmark
 - Treatment effect on clinical event (secondary endpoint) \checkmark
 - Treatment effect on primary endpoint, in *subgroup* of patients where clinical event would not occur (regardless of treatment assignment) ?

Magnusson et al. (2018)



- Formal language
 - Treatment X (E vs C)
 - Primary endpoint Y (0 or 1)
 - Clinical event Z (0 or 1)
- Scientific/regulatory questions on treatment effect on
 - Primary endpoint: P(Y(E)) P(Y(C))
 - Clinicel event: P(Z(E)) P(Z(C))
 - Primary endpoint, in subgroup of patients where Z would not occur regardless of treatment assignment:

P(Y(E) | Z(E)=Z(C)=0) - P(Y(C) | Z(E)=Z(C)=0)



Discussion

Traditional estimand

(Complex) model including treatment effect parameter θ

Causal estimand

Marginal comparison of potential outcomes: e.g. Y(E) vs Y(C)

- Advantages of causal estimand formulation
 - Potential outcome framework natural for medical doctors
 'What happens to my patient if I give him treatment E vs treatment C ?'
 - Understandable for patients
 - No statistical model needed to discuss with clinicans/patients
 - Easier to think about how to account for intercurrent events



Discussion

Role of statistical models

- Traditional estimand is model parameter, which is not interpretable if model is not adequate
- Causal estimand is model-free
- However, models can/should be used for inference!

Example

Y = Change in HbA1c from baseline to 24 weeks

Causal estimand average(Y(E)) - average(Y(C))

To obtain point estimates/CI/p-value/posterior distribution, one could use e.g. a normal distribution model



Discussion

Causal reasoning

- Provides guidance on which estimands make sense
- 'No causation without manipulation' Holland and Rubin, 1986

Example – hypothetical estimand

Diabetes patients, change in HbA1c

- Intercurrent event: R=intake of rescue medication
 - Y(E,R=no): if rescue medication would not have been allowed OK
- Intercurrent event: R=Discontinuation due to AE

Y(E,R=no): if patients would not have discontinued due to AE ?

– Intercurrent event: R=Death

Y(E,R=no): if patients would not die ???



Conclusions

- ICH E9(R1) Addendum should lead to more transparent discussions between sponsor and regulators on trial objectives and target of estimation
- Opportunity to reconsider appropriate estimands for health technology assessments
- Causal reasoning is key for an appropriate choice of the estimand
- Potential outcome framework useful for interactions between statisticians, clinicians ... and patients.



References

- Akacha M, Bretz F, Ohlssen D, Rosenkranz G, Schmidli H (2017) Estimands and Their Role in Clinical Trials. *Stat Bioph Res* 9:268-71.
- Akacha M, Bretz F, Ruberg S (2017) Estimands in clinical trials broadening the perspective. *Stat Med* 36:5-19.
- Holzhauer B, Akacha M, Bermann G (2015) Choice of Estimand and Analysis Methods in Diabetes Trials with Rescue Medication. *Pharm Stat* 14:433-47.
- Leuchs A, Zinserling J, Brandt A, Wirtz D, Benda N (2015) Choosing Appropriate Estimands in Clinical Trials. *TIRS* 49:584-92.
- Magnusson B, Schmidli H, Rouyrre N, Scharfstein D (2018) Principal Stratification to Assess the Treatment Effect in a Subgroup Characterized by Post-Randomization Events.
- Permutt T (2016) A Taxonomy of Estimands for Regulatory Clinical Trials with Discontinuations. *Stat Med* 35:2865-75.
- Phillips A, Abellan-Andres J, Soren A, Bretz F, Fletcher C, France L, Garrett A, Harris R, Kjaer M, Keene O, Morgan D, O'Kelly M, Roger J (2017) Estimands: discussion points from the PSI estimands and sensitivity expert group. *Pharm Stat* 16:6-11

References

- Scharfstein D (2017) Estimands and Causal Inference. <u>http://www.psiweb.org/events/event-item/2017/11/02/default-calendar/psi-webinar-causal-inference</u>
- Imbens GW, Rubin DB (2015) Causal Inference for Statistics, Social, and Biomedical Sciences: An Introduction. Cambridge University Press
- Hernán MA, Robins JM (2018). Causal Inference. Boca Raton: Chapman & Hall/CRC, forthcoming <u>www.hsph.harvard.edu/miguel-hernan/causal-inference-book</u>
- Little RJ, Rubin DB (2000) Causal effects in clinical and epidemiological studies via potential outcomes: concepts and analytical approaches. *Annu Rev Public Health*, 21:121-45.
- Pearl (2009) Causal inference in statistics: An overview. St Surv 3,96-146.
- Dawid (2000) Causal inference without counterfactuals (with comments and rejoinder). *J American Statistical Association*, 95:407–48.

